

National Electric Power Regulatory Authority Islamic Republic of Pakistan

Registrar

NEPRA Tower, Attaturk Avenue (East), G-5/1, Islamabad Ph: +92-51-9206500, Fax: +92-51-2600026 Web: www.nepra.org.pk, E-mail: registrar@nepra.org.pk

No. NEPRA/R/ADG(Trf)/TRF-368/TEL-2016/ 4093-97

April 23, 2025

Chief Executive Officer, Thar Energy Limited, 11th Floor, Ocean Tower, Block-9, Main Clifton Road, Karachi

Subject: Decision of the Authority in the matter of Revision in the Previous approved Fuel Cost Components for the months of October 2022 to September 2024 for Thar Energy Limited (TEL)

Enclosed please find herewith the subject Decision of the Authority alongwith Annex-I to Annex-24 (total 27 Pages) in the matter of Revision in the Previous approved Fuel Cost Components for the months of October 2022 to September 2024 for Thar Energy Limited on account of variation in Thar Coal Price(s) in Case No. NEPRA/TRF-368/TEL-2016.

Enclosure: As above

(Wasim Anwar Bhinder)

Copy to:

- 1. Secretary, Ministry of Energy (Power Division), 'A' Block, Pak Secretariat, Islamabad
- 2. Secretary, Cabinet Division, Cabinet Secretariat, Islamabad
- 3. Secretary, Ministry of Finance, 'Q' Block, Pak Secretariat, Islamabad
- 4. Chief Executive Officer, Central Power Purchasing Agency Guarantee Limited (CPPA-G), Shaheen Plaza, 73-West, Fazl-e-Haq Road, Blue Area, Islamabad

 $\int \mathcal{J}$



DECISION OF THE AUTHORITY IN THE MATTER OF REVISION IN THE PREVIOUS APPROVED FUEL COST COMPONENTS FOR THE MONTHS OF OCTOBER 2022 TO SEPTEMBER 2024 FOR THAR ENERGY LIMITED (TEL)

- Pursuant to the decision of the Authority dated October 18, 2016, in the matter of approval of Thar Coal Upfront Tariff for 330 MW Coal Power Plant of Thar Energy Limited (TEL), the variable and fixed fuel cost components are subject to adjustment on the basis of coal price determined by Thar Coal Energy Board (TCEB) and notified in the Official Gazette.
- 2. The Authority through its various decisions, has determined the post COD fixed and variable Fuel Cost Components (FCCs) for each month, starting from October 2022 onwards, on the basis of applicable reference mine tariff for Phase-II of Block-II, determined by TCEB and invoiced by its fuel supplier i.e. Sindh Engro Coal Mining Company (SECMC) to TEL. These FCCs decisions are required to be revised on the basis of quarterly indexed/adjusted mine tariffs for Phase-II of Block-II, determined by TCEB.
- 3. TCEB vide its Orders dated August 12, 2024, September 18, 2024 and November 12, 2024 issued decisions for quarterly indexed/adjusted tariff of Phase-II of Block-II for October-December 2022 to January-March 2024, April-June 2024 and July-September 2024, respectively. The subject decisions were notified in Government of Sindh's Official Gazette on November 18, 2024 (for Oct-Dec 2022 to Jan-Mar 2024 quarters) and January 15, 2025 (for Apr-Jun 2024 to Jul-Sep 2024 quarters), respectively.
- 4. TEL vide its letter dated December 24, 2024 submitted request for the revision of FCCs for October 2022 to March 2024, based on TCEB's quarterly indexations decisions for October-December 2022 to January-March 2024 quarters of Phase-II of Thar Coalfield Block-II. This request was made after TEL received the debit note from its coal supplier on December 6, 2024.
- 5. Subsequently, TEL vide its letter dated February 17, 2025 revised its request for the revision of FCCs for October 2022 to March 2024 and requested to disregard the TEL's previous request dated December 24, 2024. Additionally, TEL vide its letter dated December 24, 2024 also sought approval for Rs. 756,958,099/- as pass-through for duties NEPRA and Paxes pertaining to October 2022-March 2024, incurred and invoiced by SECMC,

127



based on TCEB's Note, "Duties and taxes to be recovered based on actuals for respective quarter" as outlined in the quarterly indexation decisions.

- 6. TEL also vide its letter dated February 18, 2025 submitted request for the revision of FCCs for April 2024 to September 2024, based on TCEB's quarterly indexations decisions for April-June 2024 and July-September 2024 quarters. This request was made after TEL received the debit note from its fuel supplier on January 27, 2025. In addition to revision in FCCs, TEL also requested approval for Rs. 386,529,949/- as pass-through for duties and taxes pertaining to April-September 2024, incurred and invoiced by SECMC, based on TCEB's Note, "Duties and taxes to be recovered based on actuals for respective quarter" as outlined in the quarterly indexation decisions.
- 7. The Authority has considered the submissions of TEL. It has been noted that the requests for pass-through of duties and taxes are without any verification and approval of TCEB and cannot be considered. Therefore, TEL is directed to ask its fuel supplier to get it verified and approved from TCEB and submit revised request along with TCEB decision(s) in the matter and documentary evidence for consideration of the Authority. Based on the above decision of the Authority, the requested duties and taxes amount of Rs. 1,143,488,048/- has been set aside.
- 8. Based on TEL's submissions, documentary evidences and above discussions, the Authority in its collective and joint wisdom considering all aspects decided with consensus as under; which shall be hereafter called as decision of the Authority in the matter:-

"The previously approved variable and fixed fuel cost components of energy charge part of TEL's tariff for the months of October 2022 to September 2024 are being revised on the basis of TCEB's quarterly indexation/adjustment decisions for October-December 2022 to July-September 2024 quarters, as notified in Official Gazette, excluding taxes and duties of Rs. 1,143,488,048/-. TEL is directed to ask its fuel supplier i.e. SECMC to get the exact amount of taxes and duties verified and approved from TCEB. On the basis of approval and verification by TCEB, SECMC shall invoice the same to TEL who will submit the same along with documentary evidence for consideration of the Authority."

2/17





- 9. The revised energy charge part of TEL's tariff relating to fuel indicated at Annex-1 to Annex-24 shall be immediately applicable.
- This decision along with Annex-1 to Annex-24 are to be notified in the official Gazette in accordance with Section 31(7) of the Regulation of Generation, Transmission and Distribution of Electric Power Act, 1997.
- 11. CPPA(G) to ensure that all payments are consistent with tariff determination(s).

AUTHORITY

Mathar Niaz Rana (nsc) Member

Engr. Maqsood Anwar Khan Member

Amina Ahmed Member

Engr. Rafique Ahmed Shaikh Member

Waseem Mukhtar Chairman



Thar Energy Limited Schedule of Fuel Cost Part of Energy Charge Adjustment on Account of Thar Coal Price Variation for the month of October 2022

| Fixed Fuel Price | | | | |
|---------------------------------------|----------------|------------------|--|--|
| Description | Invoiced Price | Fixed Coal Price | | |
| | Rs. | Rs. /Ton | | |
| Fixed Fuel Price For 158,333.334 Tons | 1,076,983,333 | 6,802.00 | | |
| Total | 1,076,983,333 | 6,802.00 | | |

| Variable Fuel Price | | | | | |
|--|----------|---------------------|--|--|--|
| Description | Quantity | Variable Coal Price | | | |
| Description | Tons | Rs./ Ton | | | |
| Coal Consumption: | | | | | |
| Consumption from Purchases During September 2022 | 64,000 | 4,564.00 | | | |
| Consumption from Purchases During October 2022 | 64,283 | 4,564.00 | | | |
| Total Consumption: | 128,283 | 4,564.00 | | | |

| | Fuel Cost Component | | | | | |
|----------|---|-----------|----------------|-----------------|----------------|-----------------|
| | Description | ¥T*4 | Reference (Oc | tober 18, 2016) | Revised | |
| ULED N | 4 | Units | Variable | Fixed | Variable | Fixed |
| POWERREC | Avg. price of stock consumed/Fixed Fuel Price | Rs./ Ton | 1,393.44 | 3,528.12 | 4,564.00 | 6,802.00 |
| | Heat Rate | Btu/kWh | 9,222 | 9,222 | 9,222 | - |
| WINEPRA | Heating Value of Thar Coal | MMBtu/ton | 11.005 | 11.005 | 10.60 | - |
| NEPRA | Capacity for the month | Gwh | - | - | - | 223.4232 |
| | Fuel Cost Component | | Rs. 1.1677/kWh | Rs. 2.5132/kW/h | Rs. 3.9712/kWh | Rs. 4.8204/kW/h |

As per the TCEB's decision dated August 12, 2024 for October-December 2022 quarter's mine tariff indexation/adjustment (after Mine COD Stage Tariff) of phase-II for 7.6 MPTA capacity of Block-II of Thar coalified, notified in the official Gazette on November 18, 2024.

4/27

Thar Energy Limited Schedule of Fuel Cost Part of Energy Charge Adjustment on Account of Thar Coal Price Variation for the month of November 2022

| Fixed Fuel Price | | | | |
|---------------------------------------|----------------|------------------|--|--|
| Description | Invoiced Price | Fixed Coal Price | | |
| | Rs. | Rs. /Ton | | |
| Fixed Fuel Price For 158,333.334 Tons | 1,076,983,333 | 6,802.00 | | |
| Total | 1,076,983,333 | 6,802.00 | | |

| Variable Fuel Price | | | | | |
|---|----------|---------------------|--|--|--|
| Description | Quantity | Variable Coal Price | | | |
| Description | Tons | Rs./ Ton | | | |
| Coal Consumption: | | | | | |
| Consumption from Purchases During October 2022 | 45,938 | 4,564.00 | | | |
| Consumption from Purchases During November 2022 | 117,619 | 4,564.00 | | | |
| Total Consumption: | 163,557 | 4,564.00 | | | |



| | Description | ¥T*4 | Reference (October 18, 2016) | | Rev | ised |
|------------|--|-----------|------------------------------|-----------------|----------------|-----------------|
| λ | | Units | Variable | Fixed | Variable | Fixed |
| <u>@</u>] | Avg. price of stock consumed/Fixed Fuel Price Heat Rate | Rs./ Ton | 1,393.44 | 3,528.12 | 4,564.00 | 6,802.00 |
| ~ | Heat Rate | Btu/kWh | 9,222 | 9,222 | 9,222 | - |
| Ê | Heating Value of Thar Coal Capacity for the month | MMBtu/ton | 11.005 | 11.005 | 10.60 | - |
| Ŋ | Capacity for the month | Gwh | - | - | - | 216.2160 |
| , | Fuel Cost Component | | Rs. 1.1677/kWh | Rs. 2.5132/kW/h | Rs. 3.9712/kWh | Rs. 4.9811/kW/h |

As per the TCEB's decision dated August 12, 2024 for October-December 2022 quarter's mine tariff indexation/adjustment (after Mine COD Stage Tariff) of phase-II for 7.6 MPTA capacity of Block-II of Thar coalfield, notified in the official Gazette on November 18, 2024.

Thar Energy Limited Schedule of Fuel Cost Part of Energy Charge Adjustment on Account of Thar Coal Price Variation for the month of December 2022

| Fixed Fuel Price | | | | |
|---------------------------------------|----------------|------------------|--|--|
| Description | Invoiced Price | Fixed Coal Price | | |
| Description | Rs. | Rs. /Ton | | |
| Fixed Fuel Price For 158,333.334 Tons | 1,076,983,333 | 6,802.00 | | |
| Total | 1,076,983,333 | 6,802.00 | | |

| Variable Fuel Price | | | | | |
|---|----------|---------------------|--|--|--|
| Description | Quantity | Variable Coal Price | | | |
| Description | Tons | Rs./ Ton | | | |
| Coal Consumption: | | | | | |
| Consumption from Purchases During November 2022 | 38,970 | 4,564.00 | | | |
| Consumption from Purchases During December 2022 | 127,467 | 4,564.00 | | | |
| Total Consumption: | 166,437 | 4,564.00 | | | |

| Fuel Cost Component | | | | | | | | | |
|---------------------|---|-----------|------------------------------|-----------------|----------------|-----------------|--|--|--|
| | Description | TT:* | Reference (October 18, 2016) | | Revised | | | | |
| | | Units | Variable | Fixed | Variable | Fixed | | | |
| | Avg. price of stock consumed/Fixed Fuel Price | Rs./ Ton | 1,393.44 | 3,528.12 | 4,564.00 | 6,802.00 | | | |
| | Heat Rate | Btu/kWh | . 9,222 | 9,222 | 9,222 | - | | | |
| | Heating Value of Thar Coal | MMBtu/ton | 11.005 | 11.005 | 10.60 | - | | | |
| | Heat Rate Heating Value of Thar Coal Capacity for the month | Gwh | - | - | - | 223.4232 | | | |
| A | Fuel Cost Component | | Rs. 1.1677/kWh | Rs. 2.5132/kW/h | Rs. 3.9712/kWh | Rs. 4.8204/kW/h | | | |

As per the TCEB's decision dated August 12, 2024 for October-December 2022 quarter's mine tariff indexation/adjustment (after Mine COD Stage Tariff) of phase-II for 7.6 MPTA capacity of Block-II of Thar coalfield, notified in the official Gazette on November 18, 2024.

6/27

Based on data declared by Thar Energy Limited.

ELEC

AUTHORITY

Qu

Thar Energy Limited Schedule of Fuel Cost Part of Energy Charge Adjustment on Account of Thar Coal Price Variation for the month of January 2023

| Fixed Fuel Price | | | | |
|---------------------------------------|----------------|------------------|--|--|
| Description | Invoiced Price | Fixed Coal Price | | |
| | Rs. | Rs. /Ton | | |
| Fixed Fuel Price For 158,333.334 Tons | 1,252,100,000 | 7,908.00 | | |
| Total | 1,252,100,000 | 7,908.00 | | |

| V | ariable Fuel Price | |
|---|--------------------|---------------------|
| Description | Quantity | Variable Coal Price |
| Description | Tons | Rs./ Ton |
| Coal Consumption: | | |
| Consumption from Purchases During December 2022 | 27,460 | 4,564.00 |
| Consumption from Purchases During January 2023 | 113,662 | 5,349.00 |
| Total Consumption: | 141,122 | 5,196.25 |

| | Description | TTasita | Reference (Oc | tober 18, 2016) | Revised | |
|------|---|-----------|----------------|-----------------|----------------|-----------------|
| | | Units | Variable | Fixed | Variable | Fixed |
| > | Avg. price of stock consumed/Fixed Fuel Price | Rs./ Ton | 1,393.44 | 3,528.12 | 5,196.25 | 7,908.00 |
| | Heat Rate Heating Value of Thar Coal | Btu/kWh | 9,222 | 9,222 | 9,222 | _ |
| 19 | Heating Value of Thar Coal | MMBtu/ton | 11.005 | 11.005 | 10.69 | - |
| . 13 | Capacity for the month | Gwh | - | - | - | 223.4232 |
| Y S | Fuel Cost Component | | Rs. 1.1677/kWh | Rs. 2.5132/kW/h | Rs. 4.4812/kWh | Rs. 5.6042/kW/h |

As per the TCEB's decision dated August 12, 2024 for January-March 2023 quarter's mine tariff indexation/adjustment (after Mine COD Stage Tariff) of phase-II for 7.6 MPTA capacity of Block-II of Thar coalfield, notified in the official Gazette on November 18, 2024.

7/27

Based on data declared by Thar Energy Limited.

ELEC

Thar Energy Limited Schedule of Fuel Cost Part of Energy Charge Adjustment on Account of Thar Coal Price Variation for the month of February 2023

| | Fixed Fuel Price | | |
|---------------------------------------|------------------|------------------|--|
| Description | Invoiced Price | Fixed Coal Price | |
| | Rs. | Rs. /Ton | |
| Fixed Fuel Price For 158,333.334 Tons | 1,252,100,000 | 7,908.00 | |
| Total | 1,252,100,000 | 7,908.00 | |

| | Variable Fuel Price | |
|---|---------------------|---------------------|
| D | Quantity | Variable Coal Price |
| Description | Tons | Rs./ Ton |
| Coal Consumption: | | |
| Consumption from Purchases During January 2023 | - | |
| Consumption from Purchases During February 2023 | - | |
| Total Consumption: | - | |

| | Fuel Cost Component | | | | | | | |
|-------------|---|-----------|------------------------------|-----------------|----------|-----------------|--|--|
| OWER PE | Decembration | Units | Reference (October 18, 2016) | | Revised | | | |
| CPULL SE | Description | Units | Variable | Fixed | Variable | Fixed | | |
| NEPRA | Avg. price of stock consumed/Fixed Fuel Price | Rs./ Ton | 1,393.44 | 3,528.12 | - | 7,908.00 | | |
| NEPRA | Heat Rate | Btu/kWh | 9,222 | 9,222 | | - | | |
| AUTHORITY | Heating Value of Thar Coal | MMBtu/ton | 11.005 | 11.005 | | - | | |
| | Capacity for the month | Gwh | ** | ** | - | 201.8016 | | |
| ATT A ALLEN | Fuel Cost Component | | Rs. 1.1677/kWh | Rs. 2.5132/kW/h | Rs/kWh | Rs. 6.2046/kW/h | | |

As per the TCEB's decision dated August 12, 2024 for January-March 2023 quarter's mine tariff indexation/adjustment (after Mine COD Stage Tariff) of phase-II for 7.6 MPTA capacity of Block-II of Thar coalfield, notified in the official Gazette on November 18, 2024.

Based on data declared by Thar Energy Limited.

Um

Annex - 5

Thar Energy Limited Schedule of Fuel Cost Part of Energy Charge Adjustment on Account of Thar Coal Price Variation for the month of March 2023

| | Fixed Fuel Price | | |
|---------------------------------------|------------------|------------------|--|
| Description | Invoiced Price | Fixed Coal Price | |
| | Rs. | Rs. /Ton | |
| Fixed Fuel Price For 158,333.334 Tons | 1,252,100,000 | 7,908.00 | |
| Total | 1,252,100,000 | 7,908.00 | |

| | Variable Fuel Price | |
|--------------------|---------------------------------------|---------------------|
| Description | Quantity | Variable Coal Price |
| Description | Tons | Rs./ Ton |
| Coal Consumption: | · · · · · · · · · · · · · · · · · · · | |
| No Consumption | - | - |
| Total Consumption: | - | - |

| | | Fuel (| Cost Component | | | |
|----|---|-----------|------------------------------|-----------------|----------|-----------------|
| | Description | XI | Reference (October 18, 2016) | | Revised | |
| | Description | Units | Variable | Fixed | Variable | Fixed |
| | Avg. price of stock consumed/Fixed Fuel Price | Rs./ Ton | 1,393.44 | 3,528.12 | - | 7,908.00 |
| λ | Heat Rate | Btu/kWh | 9,222 | 9,222 | | - |
| | Heating Value of Thar Coal | MMBtu/ton | 11.005 | 11.005 | | |
| | | Gwh | - | - | _ | 223.4232 |
| Ŝ, | Capacity for the month Fuel Cost Component | | Rs. 1.1677/kWh | Rs. 2.5132/kW/h | Rs/kWh | Rs. 5.6042/kW/h |

As per the TCEB's decision dated August 12, 2024 for January-March 2023 quarter's mine tariff indexation/adjustment (after Mine COD Stage Tariff) of phase-II for 7.6 MPTA capacity of Block-II of Thar coalfield, notified in the official Gazette on November 18, 2024.

Based on data declared by Thar Energy Limited.

ELEC

AUTHORIT'

j

Thar Energy Limited Schedule of Fuel Cost Part of Energy Charge Adjustment on Account of Thar Coal Price Variation for the month of April 2023

| | Fixed Fuel Price | | |
|---------------------------------------|------------------|------------------|--|
| Description | Invoiced Price | Fixed Coal Price | |
| | Rs. | Rs. /Ton | |
| Fixed Fuel Price For 158,333.334 Tons | 1,385,100,000 | 8,748.00 | |
| Total | 1,385,100,000 | 8,748.00 | |

| | Variable Fuel Price | |
|--|---------------------|---------------------|
| Description | Quantity | Variable Coal Price |
| Description | Tons | Rs./ Ton |
| Coal Consumption: | | |
| Consumption from Purchases During January 2023 | 17,936 | 5,349.00 |
| Total Consumption: | 17,936 | 5,349.00 |

| Fuel Cost Component | | | | | | | |
|---|-----------|------------------------------|-----------------|----------------|-----------------|--|--|
| Description | Units | Reference (October 18, 2016) | | Rev | rised | | |
| Description | Units | Variable | Fixed | Variable | Fixed | | |
| Avg. price of stock consumed/Fixed Fuel Price | Rs./ Ton | 1,393.44 | 3,528.12 | 5,349.00 | 8,748.00 | | |
| Heat Rate | Btu/kWh | 9,222 | 9,222 | 9,222 | - | | |
| Heating Value of Thar Coal | MMBtu/ton | 11.005 | 11.005 | 10.74 | - | | |
| Capacity for the month | Gwh | - | - | - | 216.2160 | | |
| Fuel Cost Component | | Rs. 1.1677/kWh | Rs. 2.5132/kW/h | Rs. 4.5926/kWh | Rs. 6.4061/kW/h | | |



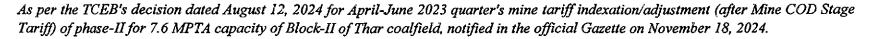
As per the TCEB's decision dated August 12, 2024 for April-June 2023 quarter's mine tariff indexation/adjustment (after Mine COD Stage Tariff) of phase-II for 7.6 MPTA capacity of Block-II of Thar coalfield, notified in the official Gazette on November 18, 2024.

10/27

Thar Energy Limited Schedule of Fuel Cost Part of Energy Charge Adjustment on Account of Thar Coal Price Variation for the month of May 2023

| | Fixed Fuel Price | ····· | |
|---------------------------------------|------------------|------------------|--|
| Description | Invoiced Price | Fixed Coal Price | |
| | Rs. | Rs. /Ton | |
| Fixed Fuel Price For 158,333.334 Tons | 1,385,100,000 | 8,748.00 | |
| Total | 1,385,100,000 | 8,748.00 | |

| | Vari | able Fuel Price | | | |
|---|-----------|-----------------|-----------------|-------------------|-----------------|
| Description | | Quantity | V | ariable Coal Pric | e |
| Description | | Tons | | Rs./ Ton | |
| Coal Consumption: | | | | | |
| Consumption from Purchases During January 202 | 23 | 1,279 | | 5,349.00 | |
| Consumption from Purchases During April 2023 | | 21,969 | | 5,716.00 | |
| Consumption from Purchases During May 2023 | | 99,572 | | 5,716.00 | |
| Total Consumption: | | 122,820 | | 5,712.18 | |
| | Fuel | Cost Component | | | |
| Description | ¥1 :4- | Reference (Oc | tober 18, 2016) | Rev | ised |
| Description | Units | Variable | Fixed | Variable | Fixed |
| Avg. price of stock consumed/Fixed Fuel Price | Rs./ Ton | 1,393.44 | 3,528.12 | 5,712.18 | 8,748.00 |
| Heat Rate | Btu/kWh | 9,222 | 9,222 | 9,222 | - |
| Heating Value of Thar Coal | MMBtu/ton | 11.005 | 11.005 | 10.74 | - |
| Capacity for the month | Gwh | - | _ | - | 223.4232 |
| Fuel Cost Component | | Rs. 1.1677/kWh | Rs. 2.5132/kW/h | Rs. 4.9044/kWh | Rs. 6.1994/kW/h |



Based on data declared by Thar Energy Limited.

ELE(

AUTHORITY

Annex - 8

С,

Thar Energy Limited Schedule of Fuel Cost Part of Energy Charge Adjustment on Account of Thar Coal Price Variation for the month of June 2023

| | Fixed Fuel Price | | |
|---------------------------------------|------------------|------------------|--|
| Description | Invoiced Price | Fixed Coal Price | |
| | Rs. | Rs. /Ton | |
| Fixed Fuel Price For 158,333.334 Tons | 1,385,100,000 | 8,748.00 | |
| Total | 1,385,100,000 | 8,748.00 | |

| | Vari | able Fuel Price | | | | | |
|---|-----------|----------------------------|-----------------|-------------------|--|--|--|
| Description | | Quantity | V | ariable Coal Pric | e | | |
| Description | | Tons | | Rs./ Ton | | | |
| Coal Consumption: | | | | | | | |
| Consumption from Purchases During May 2023 | | 27,422 | | 5,716.00 | | | |
| Consumption from Purchases During June 2023 | | 153,454 | 5,716.00 | | ······································ | | |
| Total Consumption: | | 180,876 | | 5,716.00 | | | |
| | Fuel | Cost Component | | | | | |
| Description | Units | Reference (March 13, 2015) | | Revised | | | |
| Description | Units | Variable | Fixed | Variable | Fixed | | |
| Avg. price of stock consumed/Fixed Fuel Price | Rs./ Ton | 1,393.44 | 3,528.12 | 5,716.00 | 8,748.00 | | |
| Heat Rate | Btu/kWh | 9,222 | 9,222 | 9,222 | - | | |
| Heating Value of Thar Coal | MMBtu/ton | 11.005 | 11.005 | 10.74 | - | | |
| Capacity for the month | Gwh | - | - | - | 216.2160 | | |
| Fuel Cost Component | | Rs. 1.1677/kWh | Rs. 2.5132/kW/h | Rs. 4.9077/kWh | Rs. 6.4061/kW/h | | |

As per the TCEB's decision dated August 12, 2024 for April-June 2023 quarter's mine tariff indexation/adjustment (after Mine COD Stage Tariff) of phase-II for 7.6 MPTA capacity of Block-II of Thar coalfield, notified in the official Gazette on November 18, 2024.

Based on data declared by Thar Energy Limited.

(Jun

Thar Energy Limited Schedule of Fuel Cost Part of Energy Charge Adjustment on Account of Thar Coal Price Variation for the month of July 2023

| Fixed Fuel Price | | | | |
|---------------------------------------|----------------|------------------|--|--|
| Description | Invoiced Price | Fixed Coal Price | | |
| | Rs. | Rs. /Ton | | |
| Fixed Fuel Price For 158,333.334 Tons | 1,428,008,333 | 9,019.00 | | |
| Total | 1,428,008,333 | 9,019.00 | | |

| | Vari | able Fuel Price | | | |
|---|-----------|-----------------|----------------------------|-------------------|-----------------|
| Description | | Quantity | V | ariable Coal Pric | e |
| Description | | Tons | | Rs./ Ton | |
| Coal Consumption: | | | | | |
| Consumption from Purchases During June 2023 | | 6,918 | | 5,716.00 | |
| Consumption from Purchases During July 2023 | | 176,679 | 5,792.00 | | |
| Total Consumption: | | 183,597 | 5,789.14 | | |
| | Fuel | Cost Component | | | |
| Description | TT | Reference (M | Reference (March 13, 2015) | | ised |
| Description | Units | Variable | Fixed | Variable | Fixed |
| Avg. price of stock consumed/Fixed Fuel Price | Rs./ Ton | 1,393.44 | 3,528.12 | 5,789.14 | 9,019.00 |
| Heat Rate | Btu/kWh | 9,222 | 9,222 | 9,222 | - |
| Heating Value of Thar Coal | MMBtu/ton | 11.005 | 11.005 | 10.78 | - |
| Capacity for the month | Gwh | - | - | - | 223.4232 |
| Fuel Cost Component | | Rs. 1.1677/kWh | Rs. 2.5132/kW/h | Rs. 4.953/kWh | Rs. 6.3915/kW/h |

As per the TCEB's decision dated August 12, 2024 for July-September 2023 quarter's mine tariff indexation/adjustment (after Mine COD Stage Tariff) of phase-II for 7.6 MPTA capacity of Block-II of Thar coalfield, notified in the official Gazette on November 18, 2024.

Based on data declared by Thar Energy Limited.

J.

THORITY

CHIN

Thar Energy Limited Schedule of Fuel Cost Part of Energy Charge Adjustment on Account of Thar Coal Price Variation for the month of August 2023

| Fixed Fuel Price | | | | |
|---------------------------------------|----------------|------------------|--|--|
| Description | Invoiced Price | Fixed Coal Price | | |
| | Rs. | Rs. /Ton | | |
| Fixed Fuel Price For 158,333.334 Tons | 1,428,008,333 | 9,019.00 | | |
| Total | 1,428,008,333 | 9,019.00 | | |

| | Vari | able Fuel Price | | | |
|---|-----------|----------------------------|-----------------|-------------------|-----------------|
| Description | | Quantity | V | ariable Coal Pric | e |
| Description | | Tons | | Rs./ Ton | |
| Coal Consumption: | | | | | • |
| Consumption from Purchases During July 2023 | | 8,371 | | 5,792.00 | |
| Consumption from Purchases During August 202 | .3 | 178,921 | 5,792.00 | | |
| Total Consumption: | | 187,292 | 5,792.00 | | |
| | Fuel | Cost Component | | | |
| Description | ¥1-54- | Reference (March 13, 2015) | | Revised | |
| Description | Units | Variable | Fixed | Variable | Fixed |
| Avg. price of stock consumed/Fixed Fuel Price | Rs./ Ton | 1,393.44 | 3,528.12 | 5,792.00 | 9,019.00 |
| Heat Rate | Btu/kWh | 9,222 | 9,222 | 9,222 | - |
| Heating Value of Thar Coal | MMBtu/ton | 11.005 | 11.005 | 10.78 | - |
| Capacity for the month | Gwh | - | _ | - | 223.4232 |
| Fuel Cost Component | | Rs. 1.1677/kWh | Rs. 2.5132/kW/h | Rs. 4.9555/kWh | Rs. 6.3915/kW/h |

As per the TCEB's decision dated August 12, 2024 for July-September 2023 quarter's mine tariff indexation/adjustment (after Mine COD Stage Tariff) of phase-II for 7.6 MPTA capacity of Block-II of Thar coalfield, notified in the official Gazette on November 18, 2024.

Based on data declared by Thar Energy Limited.

J.

ELEC

HORIT

14/27

Thar Energy Limited Schedule of Fuel Cost Part of Energy Charge Adjustment on Account of Thar Coal Price Variation for the month of September 2023

| Fixed Fuel Price | | | | |
|---------------------------------------|----------------|------------------|--|--|
| Description | Invoiced Price | Fixed Coal Price | | |
| | Rs. | Rs. /Ton | | |
| Fixed Fuel Price For 158,333.334 Tons | 1,428,008,333 | 9,019.00 | | |
| Total | 1,428,008,333 | 9,019.00 | | |

| | Vari | able Fuel Price | | | |
|---|-----------|----------------------------|-----------------|-------------------|-----------------|
| Description | | Quantity | V | ariable Coal Pric | e |
| Description | | Tons | | Rs./ Ton | |
| Coal Consumption: | · | | | | _ |
| Consumption from Purchases During August 202 | 3 | 1,108 | | 5,792.00 | • |
| Consumption from Purchases During September | 2023 | 160,820 | 5,792.00 | | |
| Total Consumption: | | 161,928 | | 5,792.00 | |
| | Fuel | Cost Component | | | |
| Description | Units | Reference (March 13, 2015) | | Revised | |
| Description | Units | Variable | Fixed | Variable | Fixed |
| Avg. price of stock consumed/Fixed Fuel Price | Rs./ Ton | 1,393.44 | 3,528.12 | 5,792.00 | 9,019.00 |
| Heat Rate | Btu/kWh | 9,222 | 9,222 | 9,222 | |
| Heating Value of Thar Coal | MMBtu/ton | 11.005 | 11.005 | 10.78 | - |
| Capacity for the month | Gwh | - | - | - | 216.2160 |
| Fuel Cost Component | | Rs. 1.1677/kWh | Rs. 2.5132/kW/h | Rs. 4.9555/kWh | Rs. 6.6045/kW/h |



As per the TCEB's decision dated August 12, 2024 for July-September 2023 quarter's mine tariff indexation/adjustment (after Mine COD Stage Tariff) of phase-II for 7.6 MPTA capacity of Block-II of Thar coalfield, notified in the official Gazette on November 18, 2024.

15/27

Based on data declared by Thar Energy Limited.

A A

Thar Energy Limited Schedule of Fuel Cost Part of Energy Charge Adjustment on Account of Thar Coal Price Variation for the month of October 2023

| | Fixed Fuel Price | |
|--|--------------------------|----------------------|
| Description | Invoiced Price | Fixed Coal Price |
| Fixed Fuel Price For 158,333.334 Tons Total | Rs. 1,344,408,333 | Rs. /Ton 8,491.00 |
| 1.0ml | 1,344,408,333 | 8,491.00 |

| | <u>Va</u> | riable Fuel Price | | | |
|---|-----------|-------------------|-----------------|-------------------|-----------------------------|
| Description | | Quantity | , | Variable Coal Pri | |
| Coal Consumption: | | Tons | | Rs./ Ton | <u></u> |
| Consumption from Purchases During September | 2022 | T | | | |
| Consumption from Purchases During October 20 | 2023 | 4,193 | | 5,792.00 | |
| Total Consumption: | 123 | 157,687 | | 5,878.00 | |
| | | 161,880 | | 5,875.77 | |
| | Fuel | Cost Component | | | |
| Description | Units | | arch 13, 2015) | Res | /ised |
| Avg. price of stock consumed/Fixed Fuel Price | | Variable | Fixed | Variable | Fixed |
| Heat Rate | Rs./ Ton | 1,393.44 | 3,528.12 | 5,875.77 | |
| Heating Value of Thar Coal | Btu/kWh | 9,222 | 9,222 | 9,222 | 8,491.00 |
| Capacity for the month | MMBtu/ton | 11.005 | 11.005 | 10.76 | |
| Fuel Cost Component | Gwh | | | 10.10 | |
| | | Rs. 1.1677/kWh | Rs. 2.5132/kW/h | Rs. 5.036/kWh | 223.4232 Rs. 6.0173/kW/h |



As per the TCEB's decision dated August 12, 2024 for October-December 2023 quarter's mine tariff indexation/adjustment (after Mine COD Stage Tariff) of phase-II for 7.6 MPTA capacity of Block-II of Thar coalfield, notified in the official Gazette on November 18, 2024.

Thar Energy Limited Schedule of Fuel Cost Part of Energy Charge Adjustment on Account of Thar Coal Price Variation for the month of November 2023

| Fixed Fuel Price | | | | |
|---------------------------------------|----------------|------------------|--|--|
| Description | Invoiced Price | Fixed Coal Price | | |
| | Rs. | Rs. /Ton | | |
| Fixed Fuel Price For 158,333.334 Tons | 1,344,408,333 | 8,491.00 | | |
| Total | 1,344,408,333 | 8,491.00 | | |

| Variable Fuel Price | | | | | |
|---|----------|---------------------|--|--|--|
| Description | Quantity | Variable Coal Price | | | |
| Description | Tons | Rs./ Ton | | | |
| Coal Consumption: | | | | | |
| Consumption from Purchases During October 2023 | 27,346 | 5,878.00 | | | |
| Consumption from Purchases During November 2023 | 146,969 | 5,878.00 | | | |
| Total Consumption: | 174,315 | 5,878.00 | | | |



| | Fuel | Cost Component | | | |
|---|---------------|----------------------------|-----------------|----------------|-----------------|
| Description | T T •4 | Reference (March 13, 2015) | | Revised | |
| Description | Units | Variable | Fixed | Variable | Fixed |
| Avg. price of stock consumed/Fixed Fuel Price | Rs./ Ton | 1,393.44 | 3,528.12 | 5,878.00 | 8,491.00 |
| Heat Rate | Btu/kWh | 9,222 | 9,222 | 9,222 | - |
| Heating Value of Thar Coal | MMBtu/ton | 11.005 | 11.005 | 10.76 | - |
| Capacity for the month | Gwh | - | - | - | 216.2160 |
| Fuel Cost Component | | Rs. 1.1677/kWh | Rs. 2.5132/kW/h | Rs. 5.0379/kWh | Rs. 6.2179/kW/h |

As per the TCEB's decision dated August 12, 2024 for October-December 2023 quarter's mine tariff indexation/adjustment (after Mine COD Stage Tariff) of phase-II for 7.6 MPTA capacity of Block-II of Thar coalfield, notified in the official Gazette on November 18, 2024.

Thar Energy Limited Schedule of Fuel Cost Part of Energy Charge Adjustment on Account of Thar Coal Price Variation for the month of December 2023

| | Fixed Fuel Price | · · · · · · · · · · · · · · · · · · · | |
|---------------------------------------|------------------|---------------------------------------|--|
| Description | Invoiced Price | Fixed Coal Price | |
| | Rs. | Rs. /Ton | |
| Fixed Fuel Price For 158,333.334 Tons | 1,344,408,333 | 8,491.00 | |
| Total | 1,344,408,333 | 8,491.00 | |

| V | ariable Fuel Price | |
|---|--------------------|---------------------|
| Description | Quantity | Variable Coal Price |
| Description | Tons | Rs./ Ton |
| Coal Consumption: | | |
| Consumption from Purchases During November 2023 | 13,054 | 5,878.00 |
| Consumption from Purchases During December 2023 | 144,688 | 5,878.00 |
| Total Consumption: | 157,742 | 5,878.00 |



| | Fuel | Cost Component | | | |
|--|------------|----------------------------|-----------------|----------------|-----------------|
| Description | ¥ Tau Sala | Reference (March 13, 2015) | | Revised | |
| Description | Units | Variable | Fixed | Variable | Fixed |
| Avg. price of stock consumed/Fixed Fuel Price | Rs./ Ton | 1,393.44 | 3,528.12 | 5,878.00 | 8,491.00 |
| Heat Rate | Btu/kWh | 9,222 | 9,222 | 9,222 | - |
| Avg. price of stock consumed/Fixed Fuel Price Heat Rate Heating Value of Thar Coal Capacity for the month | MMBtu/ton | 11.005 | 11.005 | 10.76 | - |
| Capacity for the month | Gwh | - | - | - | 223.4232 |
| Fuel Cost Component | | Rs. 1.1677/kWh | Rs. 2.5132/kW/h | Rs. 5.0379/kWh | Rs. 6.0173/kW/h |

As per the TCEB's decision dated August 12, 2024 for October-December 2023 quarter's mine tariff indexation/adjustment (after Mine COD Stage Tariff) of phase-II for 7.6 MPTA capacity of Block-II of Thar coalfield, notified in the official Gazette on November 18, 2024.

18/27

Thar Energy Limited Schedule of Fuel Cost Part of Energy Charge Adjustment on Account of Thar Coal Price Variation for the month of January 2024

| | Fixed Fuel Price | · · · · · · · · · · · · · · · · · · · | |
|---------------------------------------|------------------|---------------------------------------|--|
| Description | Invoiced Price | Fixed Coal Price | |
| | Rs. | Rs. /Ton | |
| Fixed Fuel Price For 158,333.334 Tons | 1,327,466,667 | 8,384.00 | |
| Total | 1,327,466,667 | 8,384.00 | |

| V | ariable Fuel Price | |
|---|--------------------|---------------------|
| Description | Quantity | Variable Coal Price |
| | Tons | Rs./ Ton |
| Coal Consumption: | | |
| Consumption from Purchases During December 2023 | 20,723 | 5,878.00 |
| Consumption from Purchases During January 2024 | 130,490 | 5,755.00 |
| Total Consumption: | 151,213 | 5,771.86 |



| | | Fuel | Cost Component | | | |
|----------|---|---------------------|----------------------------|-----------------|----------------|-----------------|
| | D | T T 1 | Reference (March 13, 2015) | | Revised | |
| | Description | Units | Variable | Fixed | Variable | Fixed |
| 2 | Avg. price of stock consumed/Fixed Fuel Price | Rs./ Ton | 1,393.44 | 3,528.12 | 5,771.86 | 8,384.00 |
| E | Avg. price of stock consumed/Fixed Fuel Price Heat Rate | Btu/kWh | 9,222 | 9,222 | 9,222 | |
| A | Heating Value of Thar Coal | MMBtu/ton | 11.005 | 11.005 | 10.78 | - |
| | Heating Value of Thar Coal Capacity for the month Fuel Cost Component | Gwh | - | - | - | 223.4232 |
| <i>"</i> | Fuel Cost Component | | Rs. 1.1677/kWh | Rs. 2.5132/kW/h | Rs. 4.9382/kWh | Rs. 5.9415/kW/h |

As per the TCEB's decision dated August 12, 2024 for January-March 2024 quarter's mine tariff indexation/adjustment (after Mine COD Stage Tariff) of phase-II for 7.6 MPTA capacity of Block-II of Thar coalfield, notified in the official Gazette on November 18, 2024.

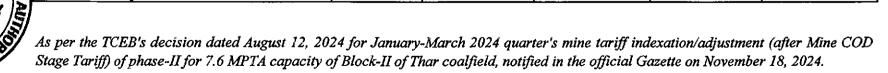
19/27

Thar Energy Limited Schedule of Fuel Cost Part of Energy Charge Adjustment on Account of Thar Coal Price Variation for the month of February 2024

| Fixed Fuel Price | | | |
|---------------------------------------|----------------|------------------|--|
| Description | Invoiced Price | Fixed Coal Price | |
| | Rs. | Rs. /Ton | |
| Fixed Fuel Price For 158,333.334 Tons | 1,327,466,667 | 8,384.00 | |
| Total | 1,327,466,667 | 8,384.00 | |

| | Variable Fuel Price | |
|---|---------------------|---------------------|
| Description | Quantity | Variable Coal Price |
| | Tons | Rs./ Ton |
| Coal Consumption: | | |
| Consumption from Purchases During January 2024 | 14,523 | 5,755.00 |
| Consumption from Purchases During February 2024 | 20,298 | 5,755.00 |
| Total Consumption: | 34,821 | 5,755.00 |

| | Fuel | Cost Component | | | |
|---|-----------|----------------|-----------------|----------------|-----------------|
| Description | Units | Reference (M | arch 13, 2015) | Revised | |
| Description | Units | Variable | Fixed | Variable | Fixed |
| Avg. price of stock consumed/Fixed Fuel Price | Rs./ Ton | 1,393.44 | 3,528.12 | 5,755.00 | 8,384.00 |
| Heat Rate | Btu/kWh | 9,222 | 9,222 | 9,222 | - |
| Heating Value of Thar Coal | MMBtu/ton | 11.005 | 11.005 | 10.78 | - |
| Capacity for the month | Gwh | _ | - | - | 209.0088 |
| Fuel Cost Component | | Rs. 1.1677/kWh | Rs. 2.5132/kW/h | Rs. 4.9238/kWh | Rs. 6.3512/kW/h |



Based on data declared by Thar Energy Limited.

Que T

ברבט

Thar Energy Limited Schedule of Fuel Cost Part of Energy Charge Adjustment on Account of Thar Coal Price Variation for the month of March 2024

| | Fixed Fuel Price | | |
|---------------------------------------|------------------|------------------|--|
| Description | Invoiced Price | Fixed Coal Price | |
| | Rs. | Rs. /Ton | |
| Fixed Fuel Price For 158,333.334 Tons | 1,327,466,667 | 8,384.00 | |
| Total | 1,327,466,667 | 8,384.00 | |

| | Vari | able Fuel Price | | | |
|---|-----------|----------------------------|-----------------|-------------------|-----------------|
| Description | | Quantity | V | ariable Coal Pric | e |
| Description | | Tons | | Rs./ Ton | |
| Coal Consumption: | | | | | |
| Consumption from Purchases During February 20 |)24 | 74,720 | | 5,755.00 | |
| Consumption from Purchases During March 2024 | 1 | 64,706 | | 5,755.00 | |
| Total Consumption: | | 139,426 | 5,755.00 | | |
| | Fuel | Cost Component | | | |
| Description | TT | Reference (March 13, 2015) | | Revised | |
| Description | Units | Variable | Fixed | Variable | Fixed |
| Avg. price of stock consumed/Fixed Fuel Price | Rs./ Ton | 1,393.44 | 3,528.12 | 5,755.00 | 8,384.00 |
| Heat Rate | Btu/kWh | 9,222 | 9,222 | 9,222 | - |
| Heating Value of Thar Coal | MMBtu/ton | 11.005 | 11.005 | 10.78 | |
| Capacity for the month | Gwh | - | _ | _ | 223.4232 |
| Fuel Cost Component | | Rs. 1.1677/kWh | Rs. 2.5132/kW/h | Rs. 4.9238/kWh | Rs. 5.9415/kW/h |

As per the TCEB's decision dated August 12, 2024 for January-March 2024 quarter's mine tariff indexation/adjustment (after Mine COD Stage Tariff) of phase-II for 7.6 MPTA capacity of Block-II of Thar coalfield, notified in the official Gazette on November 18, 2024.

Based on data declared by Thar Energy Limited.

Chu A

ELEC


2

21/27

Thar Energy Limited Schedule of Fuel Cost Part of Energy Charge Adjustment on Account of Thar Coal Price Variation for the month of April 2024

| | Fixed Fuel Price | | |
|---------------------------------------|------------------|------------------|--|
| Description | Invoiced Price | Fixed Coal Price | |
| | Rs. | Rs. /Ton | |
| Fixed Fuel Price For 158,333.334 Tons | 1,321,133,333 | 8,344.00 | |
| Total | 1,321,133,333 | 8,344.00 | |

| | Variable Fuel Price | |
|--|---------------------|---------------------|
| Description | Quantity | Variable Coal Price |
| Description | Tons | Rs./ Ton |
| Coal Consumption: | · · · · | |
| Consumption from Purchases During March 2024 | 95,336 | 5,755.00 |
| Consumption from Purchases During April 2024 | 32,530 | 5,716.00 |
| Total Consumption: | 127,866 | 5,745.08 |



| | | Fuel | Cost Component | | | |
|----|---|-----------------------|----------------------------|-----------------|----------------|-----------------|
| | Description | TT | Reference (March 13, 2015) | | Revised | |
| 7 | Description | Units | Variable | Fixed | Variable | Fixed |
| 2 | Avg. price of stock consumed/Fixed Fuel Price Heat Rate | [·] Rs./ Ton | 1,393.44 | 3,528.12 | 5,745.08 | 8,344.00 |
| 阆 | Heat Rate | Btu/kWh | 9,222 | 9,222 | 9,222 | - |
| | Heating Value of Thar Coal | MMBtu/ton | 11.005 | 11.005 | 10.78 | _ |
| 3 | Heating Value of Thar Coal Capacity for the month Fuel Cost Component | Gwh | - | - | - | 216.2160 |
| Ŋ. | Fuel Cost Component | | Rs. 1.1677/kWh | Rs. 2.5132/kW/h | Rs. 4.9153/kWh | Rs. 6.1102/kW/h |

As per the TCEB's decision dated September 18, 2024 for April-June 2024 quarter's mine tariff indexation/adjustment (after Mine COD Stage Tariff) of phase-II for 7.6 MPTA capacity of Block-II of Thar coalfield, notified in the official Gazette on January 15, 2025.

22/27

Thar Energy Limited Schedule of Fuel Cost Part of Energy Charge Adjustment on Account of Thar Coal Price Variation for the month of May 2024

| | Fixed Fuel Price | | |
|---------------------------------------|------------------|------------------|--|
| Description | Invoiced Price | Fixed Coal Price | |
| | Rs. | Rs. /Ton | |
| Fixed Fuel Price For 158,333.334 Tons | 1,321,133,333 | 8,344.00 | |
| Total | 1,321,133,333 | 8,344.00 | |

| | Variable Fuel Price | | - |
|--|---------------------|---------------------|---|
| Description | Quantity | Variable Coal Price | |
| Description | Tons | Rs./ Ton | |
| Coal Consumption: | | | |
| Consumption from Purchases During April 2024 | 89,880 | 5,716.00 | |
| Consumption from Purchases During May 2024 | - | | - |
| Total Consumption: | 89,880 | 5,716.00 | |



| | Fuel | Cost Component | | | |
|--|-----------|----------------|-----------------|----------------|-----------------|
| Description | Units | Reference (M | arch 13, 2015) | Rev | ised |
| Description | Units | Variable | Fixed | Variable | Fixed |
| Avg. price of stock consumed/Fixed Fuel Price | Rs./ Ton | 1,393.44 | 3,528.12 | 5,716.00 | 8,344.00 |
| Avg. price of stock consumed/Fixed Fuel Price Heat Rate | Btu/kWh | 9,222 | 9,222 | 9,222 | - |
| Heating Value of Thar Coal | MMBtu/ton | 11.005 | 11.005 | 10.78 | - |
| Capacity for the month | Gwh | - | - | - | 223.4232 |
| Fuel Cost Component | | Rs. 1.1677/kWh | Rs. 2.5132/kW/h | Rs. 4.8904/kWh | Rs. 5.9131/kW/h |

As per the TCEB's decision dated September 18, 2024 for April-June 2024 quarter's mine tariff indexation/adjustment (after Mine COD Stage Tariff) of phase-II for 7.6 MPTA capacity of Block-II of Thar coalfield, notified in the official Gazette on January 15, 2025.

23/27

Thar Energy Limited Schedule of Fuel Cost Part of Energy Charge Adjustment on Account of Thar Coal Price Variation for the month of June 2024

| | Fixed Fuel Price | | |
|---------------------------------------|------------------|------------------|--|
| Description | Invoiced Price | Fixed Coal Price | |
| | Rs. | Rs. /Ton | |
| Fixed Fuel Price For 158,333.334 Tons | 1,321,133,333 | 8,344.00 | |
| Total | 1,321,133,333 | 8,344.00 | |

| | Vari | able Fuel Price | | | |
|---|-----------|----------------------------|-----------------|-------------------|-----------------|
| Description | | Quantity | V | ariable Coal Pric | e |
| Description | | Tons | | Rs./ Ton | |
| Coal Consumption: | | | | | |
| Consumption from Purchases During April 2024 | | 12,605 | | 5,716.00 | |
| Consumption from Purchases During May 2024 | | 80,004 | | 5,716.00 | |
| Consumption from Purchases During June 2024 | | 40,414 | | 5,716.00 | |
| Total Consumption: | | 133,023 | | 5,716.00 | |
| | Fuel | Cost Component | | | |
| Description | Units | Reference (March 13, 2015) | | Revised | |
| Description | Units | Variable | Fixed | Variable | Fixed |
| Avg. price of stock consumed/Fixed Fuel Price | Rs./ Ton | 1,393.44 | 3,528.12 | 5,716.00 | 8,344.00 |
| Heat Rate | Btu/kWh | 9,222 | 9,222 | 9,222 | - |
| Heating Value of Thar Coal | MMBtu/ton | 11.005 | 11.005 | 10.78 | - |
| Capacity for the month | Gwh | - | - | - | 216.2160 |
| Fuel Cost Component | | Rs. 1.1677/kWh | Rs. 2.5132/kW/h | Rs. 4.8904/kWh | Rs. 6.1102/kW/h |

As per the TCEB's decision dated September 18, 2024 for April-June 2024 quarter's mine tariff indexation/adjustment (after Mine COD Stage Tariff) of phase-II for 7.6 MPTA capacity of Block-II of Thar coalfield, notified in the official Gazette on January 15, 2025.

Based on data declared by Thar Energy Limited.

24/27

Thar Energy Limited Schedule of Fuel Cost Part of Energy Charge Adjustment on Account of Thar Coal Price Variation for the month of July 2024

| | Fixed Fuel Price | | |
|---------------------------------------|------------------|------------------|--|
| Description | Invoiced Price | Fixed Coal Price | |
| | Rs. | Rs. /Ton | |
| Fixed Fuel Price For 158,333.334 Tons | 1,289,150,000 | 8,142.00 | |
| Total | 1,289,150,000 | 8,142.00 | |

| | Vari | able Fuel Price | | | |
|---|-----------|----------------------------|-----------------|--------------------|---------------|
| Description | | Quantity | V | ariable Coal Price | |
| Description | | Tons | | Rs./ Ton | |
| Coal Consumption: | | | | | |
| Consumption from Purchases During June 2024 | | 74,622 | | 5,716.00 | |
| Consumption from Purchases During July 2024 | | 87,154 | | 5,674.00 | |
| Total Consumption: | | 161,776 | | 5,693.37 | |
| | Fuel | Cost Component | | | |
| Decovintion | Units | Reference (March 13, 2015) | | Revised | |
| Description | Units | Variable | Fixed | Variable | Fixed |
| Avg. price of stock consumed/Fixed Fuel Price | Rs./ Ton | 1,393.44 | 3,528.12 | 5,693.37 | 8,142.00 |
| Heat Rate | Btu/kWh | 9,222 | 9,222 | 9,222 | - |
| Heating Value of Thar Coal | MMBtu/ton | 11.005 | 11.005 | 10.80 | - |
| Capacity for the month | Gwh | - | - | - | 223.4232 |
| Fuel Cost Component | | Rs. 1.1677/kWh | Rs. 2.5132/kW/h | Rs. 4.8625/kWh | Rs. 5.77/kW/h |

As per the TCEB's decision dated November 12, 2024 for July-September 2024 quarter's mine tariff indexation/adjustment (after Mine COD Stage Tariff) of phase-II for 7.6 MPTA capacity of Block-II of Thar coalfield, notified in the official Gazette on January 15, 2025.

25/27

Based on data declared by Thar Energy Limited.

Guy It

Annex - 22

Thar Energy Limited Schedule of Fuel Cost Part of Energy Charge Adjustment on Account of Thar Coal Price Variation for the month of August 2024

| | Fixed Fuel Price | | |
|---------------------------------------|------------------|------------------|--|
| Description | Invoiced Price | Fixed Coal Price | |
| | Rs. | Rs. /Ton | |
| Fixed Fuel Price For 158,333.334 Tons | 1,289,150,000 | 8,142.00 | |
| Total | 1,289,150,000 | 8,142.00 | |

| | Vari | able Fuel Price | | | |
|---|-----------|-----------------|-----------------|--------------------|---------------|
| Description | | Quantity | v | ariable Coal Price | |
| Description | | | | Rs./ Ton | |
| Coal Consumption: | | | | | |
| Consumption from Purchases During July 2024 | | 72,869 | | 5,674.00 | |
| Consumption from Purchases During August 202 | ,4 | 74,230 | | 5,674.00 | |
| Total Consumption: | | 147,099 | | 5,674.00 | |
| | Fuel (| Cost Component | | | |
| Description | Units | Reference (M | arch 13, 2015) | Revi | sed |
| Description | Units | Variable | Fixed | Variable | Fixed |
| Avg. price of stock consumed/Fixed Fuel Price | Rs./ Ton | 1,393.44 | 3,528.12 | 5,674.00 | 8,142.00 |
| Heat Rate | Btu/kWh | 9,222 | 9,222 | 9,222 | - |
| Heating Value of Thar Coal | MMBtu/ton | 11.005 | 11.005 | 10.80 | - |
| Capacity for the month | Gwh | - | - | - | 223.4232 |
| Fuel Cost Component | | Rs. 1.1677/kWh | Rs. 2.5132/kW/h | Rs. 4.846/kWh | Rs. 5.77/kW/h |

As per the TCEB's decision dated November 12, 2024 for July-September 2024 quarter's mine tariff indexation/adjustment (after Mine COD Stage Tariff) of phase-II for 7.6 MPTA capacity of Block-II of Thar coalified, notified in the official Gazette on January 15, 2025.

Based on data declared by Thar Energy Limited.

26/27

Thar Energy Limited Schedule of Fuel Cost Part of Energy Charge Adjustment on Account of Thar Coal Price Variation for the month of September 2024

| Fixed Fuel Price | | | | |
|---------------------------------------|----------------|------------------|--|--|
| Description | Invoiced Price | Fixed Coal Price | | |
| | Rs. | Rs. /Ton | | |
| Fixed Fuel Price For 158,333.334 Tons | 1,289,150,000 | 8,142.00 | | |
| Total | 1,289,150,000 | 8,142.00 | | |

| Variable Fuel Price | | | | | | |
|--|-----------|----------------------------|---------------------|---------------|-----------------|--|
| Description | | Quantity | Variable Coal Price | | | |
| | | Tons | | Rs./ Ton | | |
| Coal Consumption: | | | | | | |
| Consumption from Purchases During August 2024 | | 38,099 | | 5,674.00 | | |
| Consumption from Purchases During September 2024 | | | | | - | |
| Total Consumption: | | 38,099 | 5,674.00 | | | |
| Fuel Cost Component | | | | | | |
| Description | Units | Reference (March 13, 2015) | | Revised | | |
| | | Variable | Fixed | Variable | Fixed | |
| Avg. price of stock consumed/Fixed Fuel Price | Rs./ Ton | 1,393.44 | 3,528.12 | 5,674.00 | 8,142.00 | |
| Heat Rate | Btu/kWh | 9,222 | 9,222 | 9,222 | - | |
| Heating Value of Thar Coal | MMBtu/ton | 11.005 | 11.005 | 10.80 | - | |
| Capacity for the month | Gwh | | - | - | 216.2160 | |
| Fuel Cost Component | | Rs. 1.1677/kWh | Rs. 2.5132/kW/h | Rs. 4.846/kWh | Rs. 5.9623/kW/h | |

As per the TCEB's decision dated November 12, 2024 for July-September 2024 quarter's mine tariff indexation/adjustment (after Mine COD Stage Tariff) of phase-II for 7.6 MPTA capacity of Block-II of Thar coalfield, notified in the official Gazette on January 15, 2025.

27/27

Based on data declared by Thar Energy Limited.

(Ja